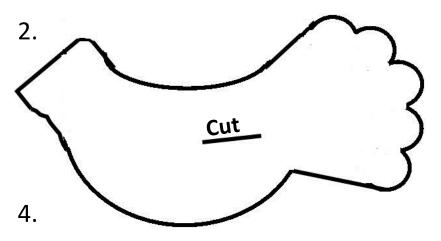
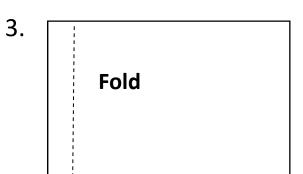




- 1. Cut out dove shape and rectangle.
- 2. Cut a slit insert into dove as shown.
- 3. On a flat surface, fold rectangle on the short end in 1 cm. Turn over and repeat to make a fan.
- 4. Round edges of fan by cutting a semi-circle on both ends.
- 5. Fold fan in half.
- 6. Insert fan into dove opening.
- 7. Attach string and hang on a stick, the tree or directly on ceiling.









6. & 7. Insert wings & hang



5.

